Government Degree College – Huzurnagar

Feedback Analysis on Curriculum Design & Review of Syllabus for the

Academic year 2022-2023

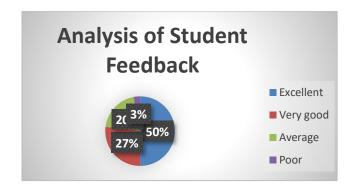
Feedback has been collected manually and electronically (through Google Form) from the Teachers, Employers, Parents and Students on curriculum of Courses and related aspects in the month of March - 2023 to make teaching learning process more effective and to meet the needs of the students in all aspects. Feedback forms have been designed separately for Teachers, Employers, Parents and Students. Feedback forms were analysed by IQAC Committee. 42 Students, 03 Employers, 14 Faculty, 13 Alumni and 10 Parents were recorded and analysed on curriculum, academic environment and other student related services on campus.

Analysis of the Feedback

Student Feedback

Student feedback forms 60 were issued to the students of all sections randomly in March - 2023 and 42 forms were collected after a week. The data in these forms is tabulated as shown below. Out of 42 student respondents above 50% were Excellent, 27.3% were very good, 20.5% were average, 3% poor with the curriculum of the courses offered in the college and rated above 95% excellent, very good and Average.

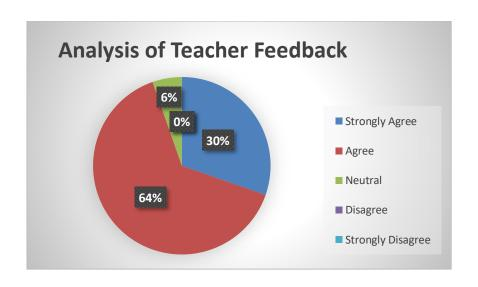
S. No.	Description	Excellent	Very good	Average	Poor	Total			
Curriculum Feedback									
1	Relevance of course structure to the course	57.1	33.3	8.2	-	100%			
	objectives								
2	Scope for skill development/employability/ entrepreneurship in the course offered	38.1	35.7	21.4	6	100%			
3	The research orientation in the course design	57.1	16.7	23.8	4	100%			
4	Structure of CBCS curriculum	42.9	33.3	23.8	-	100%			
5	Pattern of curriculum evaluation	59.5	21.4	19	-	100%			
6	The course syllabus is up to the understanding level of students	45.2	26.2	28.6	-	100%			
	Overall opinion								
In percentages		50%	27.3%	20.5%	3%	100%			



Teacher Feedback

Teacher feedback was obtained from the faculty of the college on curriculum design and review of in March - 2023 and 14 forms were collected after a week. The data in these forms is tabulated as shown below. Out of 14 faculty members all are satisfied with the curriculum of the courses offered in the college.

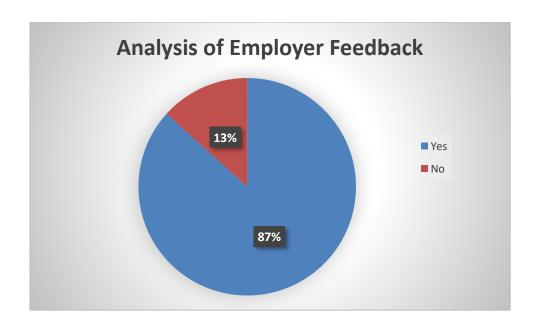
S. No.	Description	Strongly	Agree	Neutr	Disa	Strongly	Total
		Agree		al	gree	Disagree	
1	The course structure is in line with programme outcome in general	35.7	64.3	-	-	-	100
2	The course structure is in line with specific outcomes in particular programme	35.7	57.1	7.1	-	-	100
3	The course content is relevant to course outcomes	35.7	64.3	-	1	-	100
4	The course content matches the needs of all levels of learners	21.4	64.3	14.3	1	-	100
5	It is comfortable to adopt new pedagogical teaching techniques in the stipulated time period as planned for curriculum transaction	21.4	78.6	-	-	-	100
6	Is internal Assessment beneficial and enhances learning levels of students	50	50	-	-	-	100
7	Is evaluation of semester end examination fair and the variation with internal assessment is well within the acceptable limits	21.4	78.6	-	-	-	100
8	Is the course/syllabus has good balance between theory and application	21.4	57.1	21.4	-	-	100
	Overall opinion						
In percentages		30.35	64.30	5.35	0	0	100%



Employers Feedback

Employers feedback was obtained from the employers of different categories on curriculum design and review of in March - 2023 and 03 forms were collected after a week. The data in these forms is tabulated as shown below. Out of 03 employers all of the members are satisfied with the curriculum of the courses offered in the college.

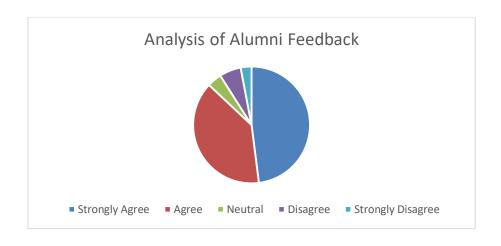
S. No.	Description	Yes	No	Total			
Curriculum Feedback							
1	Is the course structure under UG level of MGU satisfactory?	3		3			
2	Does the curriculum design meet the employment needs?	3		3			
3	Does the curriculum ensure all round development of ward?	2	1	3			
4	Does the curriculum design meet the needs of your industry / work?	2	1	3			
5	Does the candidate approach you for job opportunities have required skills?	3		3			
	Overall opinion	13	2	15			
	In percentages	86.7%	13.3%	100%			



Alumni Feedback

Alumni feedback was obtained from the Alumni students of this college on curriculum design and review of in the month of March - 2023 and 13 forms were collected after a week. The data in these forms is tabulated as shown below. Out of these 13 members 47.7% were strongly agree, 38.5% were agree, 4.6% were neutral, 6.14% disagree, and 3.08% were strongly disagree with the curriculum of the courses offered in the college.

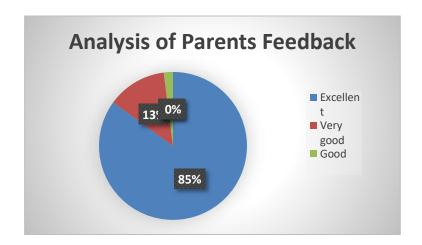
S. No.	Description	Strongly	Agree	Neutral	Disagree	Strongly	Total			
		Agree				disagree				
	Curriculum Feedback									
1	Does the prescribed curriculum design help you to gain knowledge?	61.5	30.8	-	7.7	-	100			
2	Is the course structure relevant to progress for higher levels?	53.8	30.8	15.4	-	-	100			
3	Is the course design applicable to real life situation?	46.2	46.2	-	7.7	-	100			
4	Did the course structure evoke research aptitude?	30.8	46.2	-	7.6	15.4	100			
5	Did the course structure helpful in your career?	46.2	38.5	7.6	7.7	-	100			
In percentages		47.7	38.5	4.6	6.14	3.08	100			



Parents Feedback

Parents feedback was obtained from the parents of different categories on curriculum design in March - 2023. 10 forms were collected from parents. The data in these forms is tabulated as shown below. Most of them, don't know English. Hence, we explained the design of curriculum and collected feedback. They satisfied with the curriculum of the courses offered in the college.

S. No.	Description	Excellent	Very good	Good	Average	Poor	Total		
	Curriculum Feedback								
1	Is the course structure satisfactory?	6	3	1	-	-			
2	Does the curriculum design meet the employment needs?	9	1	-	-	-			
3	Does the curriculum ensure all round development of ward?	10	-	-	-	-			
4	Rate the academic environment of the college.	9	1	-	-	-			
Overall opinion									
In percentages		85%	12.5%	2.5%	0	0	100%		



PRINCIPAL

Gent. Degree Cellege

Hussameger, Surpapet St

PRINCIPAL