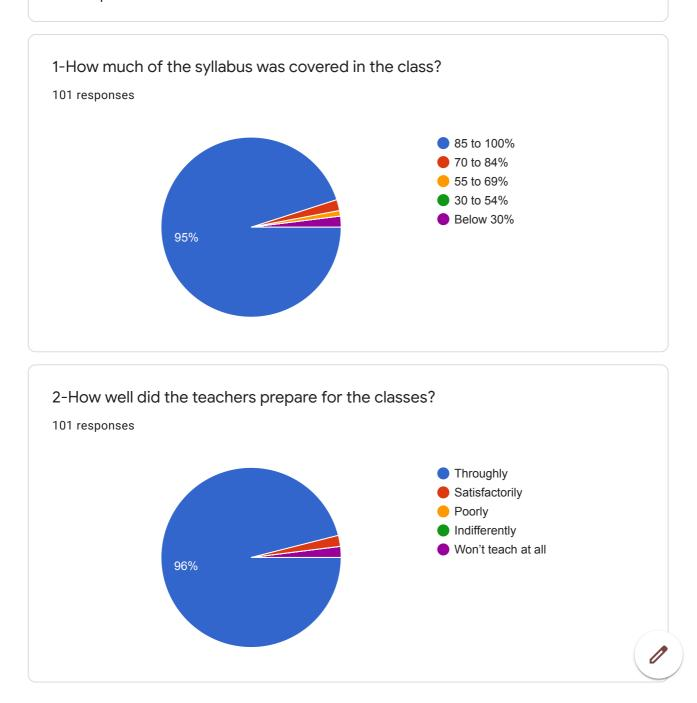
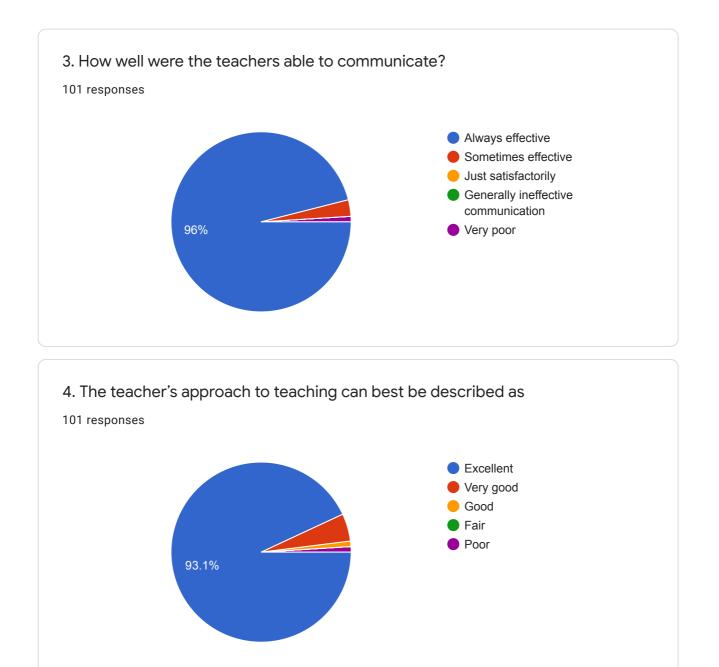
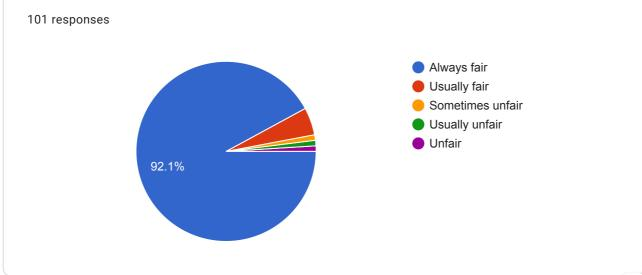
Student Satisfaction Survey-KNM GOVT DEGREE COLLEGE-MIRYALAGUDA-2020-21

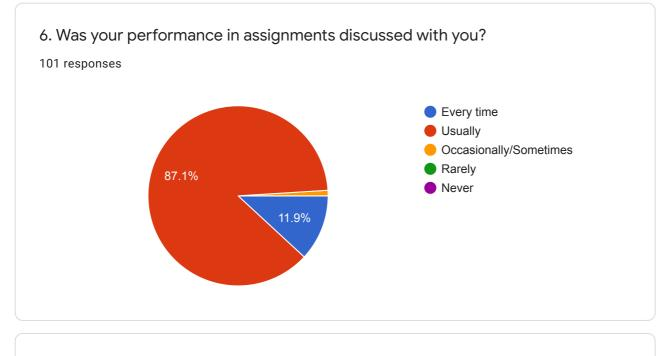
101 responses



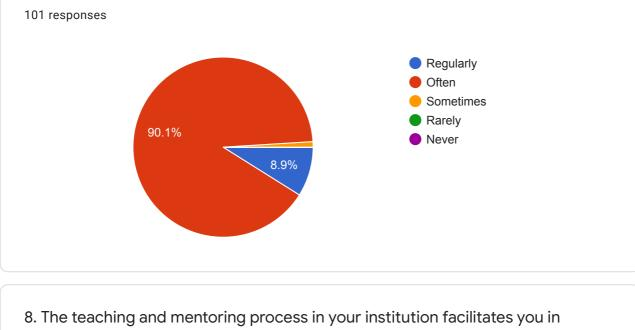


5. Fairness of the internal evaluation process by the teachers.

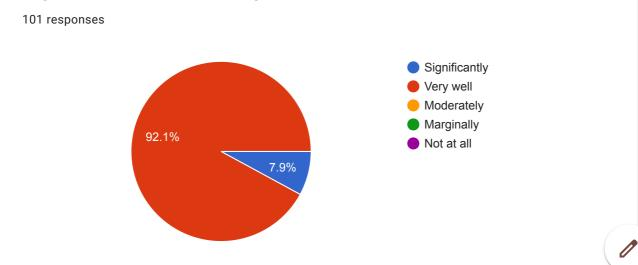




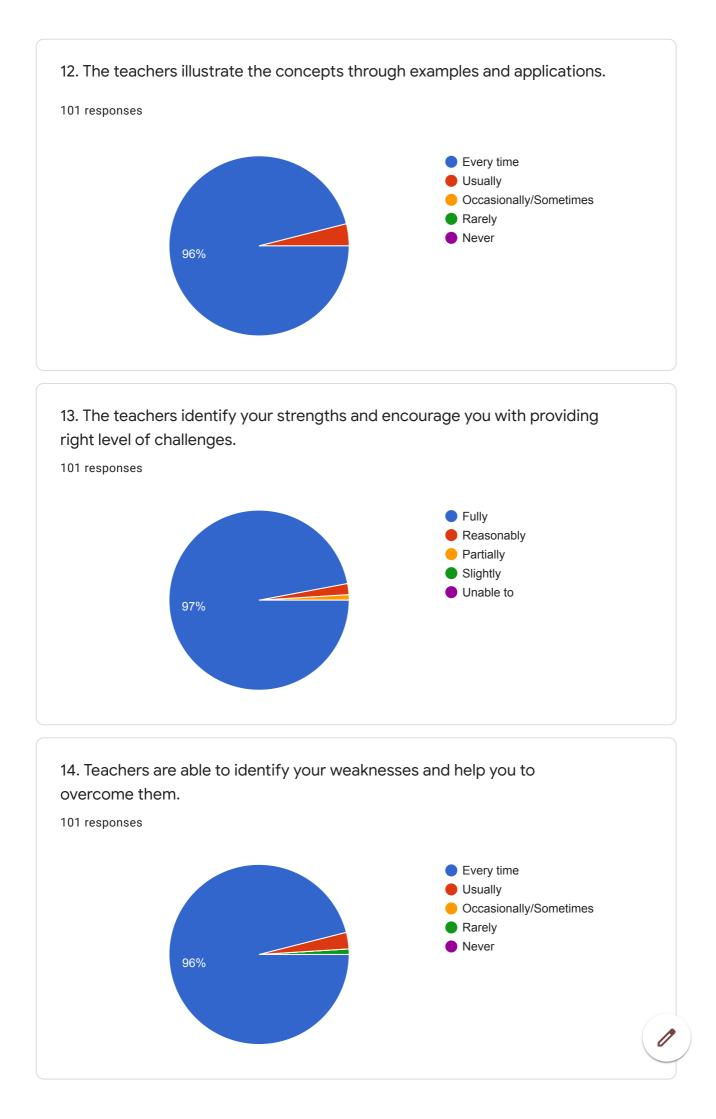
7. The institute takes active interest in promoting student exchange, field visit opportunities for students.

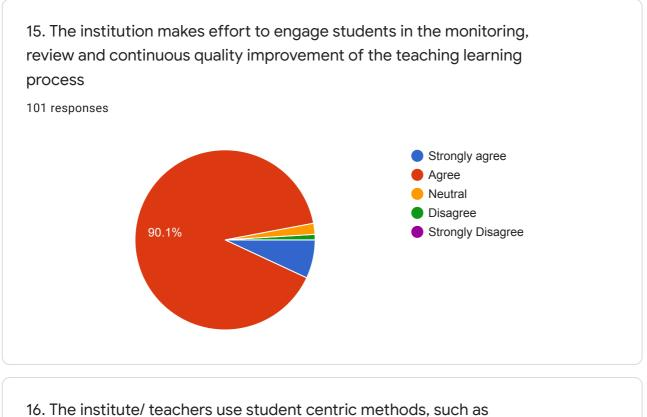


cognitive, social and emotional growth

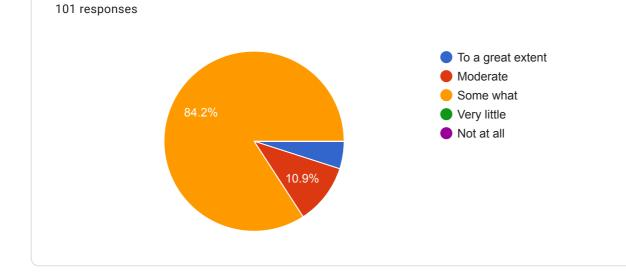


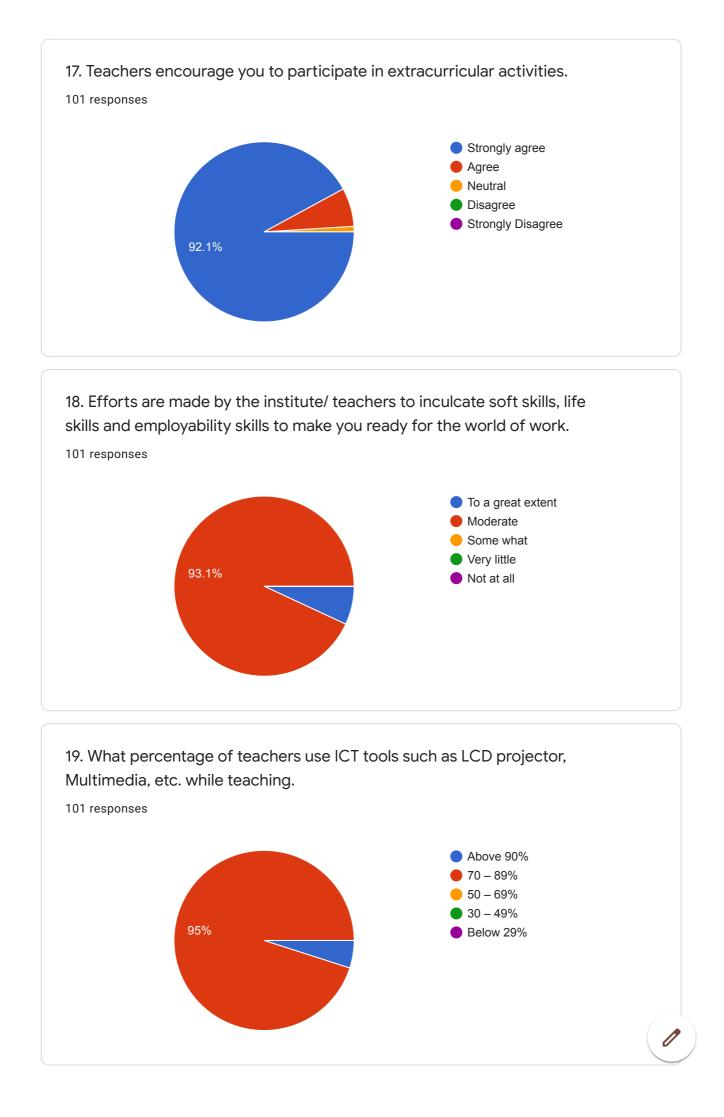


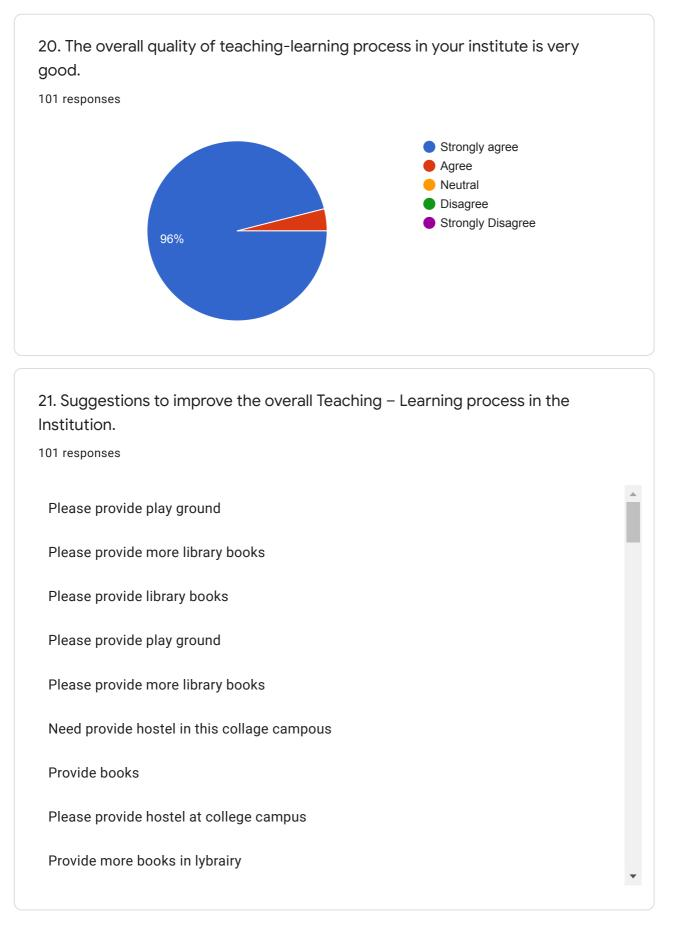




experiential learning, participativelearning and problem solving methodologies for enhancing learning experiences.







This content is neither created nor endorsed by Google. Report Abuse - Terms of Service - Privacy Policy





KNM Govt. Degree College, Miryalaguda Nalgonda(Dist) **Teaching Learning Process** Student Satisfactory Survey Report : 2020 – 2021 **Student Satisfaction Survey Questionnaire**

1-How much of the syllabus was covered in the class?

85 to 100%-95%- - 70 to 84%-2%-- -55 to 69%- 1%--30 to 54%- 1% bellow-30-1% 2-How well did the teachers prepare for the classes?

Throughly-96%- -Satisfactorily-2%- - Poorly-NIL- - Indifferently-0%-- Won't teach at al-2% 3. How well were the teachers able to communicate?

Always effective-96%-- -Sometimes effective-3%-just satisfactorily-NIL- -Generally ineffective -NILcommunication-Nil-- Very poor-1%

4. The teacher's approach to teaching can best be described as Excellent- 93.1%--Very good -5%- -Good- 1% -Fair-NIL - Poor-1%

5-Fairness of the internal evaluation process by the teachers

Always fair-92% - Usually fair-5%-- Sometimes unfair-1%--Usually unfair-1% - Unfair-1%

6. Was your performance in assignments discussed with you?

Every time- 87.7%-- Usually-11.9%- Occasionally/ -1% Sometimes-NIL Rarely-NIL Never-NIL

7. The institute takes active interest in promoting student exchange, field visit opportunities for students.

Regularly- 8.9%-Often -90.1% Sometimes-1% Rarely -0% Never-0% 8. The teaching and mentoring process in your institution facilitates you in cognitive, social and emotional growth

Significantly-7.9% -Very well-92.1%-Moderately- NIL -Marginally-NIL Not at all-NIL 9. The institution provides multiple opportunities to learn and grow

Strongly agree- 91.1% Agree- 7.9% Neutral-NIL Disagree-NIL Strongly Disagree-1%

10. Teachers inform you about your expected competencies, course outcomes and program outcomes

Every time -97% Usually-3% Occasionally/ Sometimes- NIL Rarely- NIL Never-NIL 11. Your mentor does a necessary follow-up with an assigned task to you. Rarely - NIL Never-NIL Occasionally/Sometimes- NIL Usually-3% Every time-97% 12. The teachers illustrate the concepts through examples and applications. Never-NIL Occasionally/Sometimes-NIL Rarely- NIL Usually-3% Every time-97% 13. The teachers identify your strengths and encourage you with providing right level of challenges. Partially - 1% Slightly- NIL Unable to-NIL Reasonably-2% Fully-97% 14. Teachers are able to identify your weaknesses and help you to overcome them

Never-NIL -Rarely -1% Occasionally/Sometimes -NIL Usually- 3% Every time-96% 15. The institution makes effort to engage students in the monitoring, review and

continuous quality improvement of the teaching learning process

DisagreeStrongly - NIL Disagree- 1% Strongly agree – 6.9% - Agree - 90.1% Neutral - 2%

16. The institute/ teachers use student centric methods, such as experiential learning, participative learning and problem solving methodologies for enhancing learning experiences.

Not at all-NIL To a great extent-5% Moderate – 10.9% Some what- 84.2 Very little -NIL

17. Teachers encourage you to participate in extracurricular activities.100

Strongly Disagree-NIL Strongly agree- 92.1% Agree- 6.9% Neutral – 1% Disagree-NIL

18. Efforts are made by the institute/ teachers to inculcate soft skills, life skills and employability skills to make you ready for the world of work.

To a great extent- 6.9% Moderate-93.1% Some what- NIL Very little-NIL Not at all-NIL

19. What percentage of teachers use ICT tools such as LCD projector, Multimedia, etc. while teaching.

30 - 49%-- NIL Below 29%--NIL Above 90%-- 5% 70 - 89% -- 95% 50 - 69%--NIL

20. The overall quality of teaching-learning process in your institute is very good.

Neutral-NIL Strongly agree -96% Agree-4%

Strongly Disagree-NIL Disagree- NIL

Principai K.N.M. Govt. Degree College MIRYALGUDA.

254.00