

# ANNUAL QUALITY ASSURANCE REPORT (AQAR) 2016 - 2017

# GOVERNMENT DEGREE COLLEGE MAHABUBABAD

Near R.T.C Bus Stand, Kesamudram Road, (Dist) Mahabubabad – 506101, Telangana Phone No.08719-242225, e-mail : <u>wgl.jkc.mbad@gmail.com</u>, Web : mahabubabadgdc.in

1

## The Annual Quality Assurance Report (AQAR) of the IQAC

All NAAC accredited institutions will submit an annual self-reviewed progress report to NAAC, through its IQAC. The report is to detail the tangible results achieved in key areas, specifically identified by the institutional IQAC at the beginning of the academic year. The AQAR will detail the results of the perspective plan worked out by the IQAC. (*Note: The AQAR period would be the Academic Year. For example, July 1, 2012 to June 30, 2013*)

Ρ	art	_	А

## 1. Details of the Institution

1.1 Name of the Institution	GOVERNMENT DEGREE COLLEGE MAHABUBABAD				
1.2 Address Line 1	Near Bus stand				
Address Line 2	Kesamudram Road				
City/Town	Mahabubabad				
State	Telangana				
Pin Code	506101				
Institution e-mail address	wgl.jkc.mbad@gmail.com				
Contact Nos.	08719-242225				
Name of the Head of the Institutio	n:				
Tel. No. with STD Code:	08719-242225				
Mobile:	9701275266				

Name of the IQAC Co-ordinator:	Dr. V. Anil Kumar
Mobile:	9390103146
IQAC e-mail address:	iqac.gdc.mbad@gmail.com
1.3 NAAC Track ID (For ex. M	HCOGN 18879) APCOGN13558
1.4 NAAC Executive Committe (For Example EC/32/A&A/1 This EC no. is available in th of your institution's Accredit	43 dated 3-5-2004. he right corner- bottom
1.5 Website address:	www.mahabubabadgdc.in
	. <u>mahabubabadgdc.in/pdffiles/APCOGN13558-GOVERNMENT</u> DEGREE COLLEGE ABUBABAD-TELANGANA.docdocx
For ex. http://v	www.ladykeanecollege.edu.in/AQAR2012-13.doc

1.6 Accreditation Details

Sl. No.	Cycle	Grade	CGPA	Year of	Validity
51. NO.	Cycle Glade COFA	Accreditation	Period		
1	1 <sup>st</sup> Cycle	В	2.04	2008	5 yr's
2	2 <sup>nd</sup> Cycle	В	2.44	2015	5 yr's
3	3 <sup>rd</sup> Cycle				
4	4 <sup>th</sup> Cycle				

1.7 Date of Establishment of IQAC :

3

DD/MM/YYYY

28/07/2008

1.8 AQAR for the year (for example 2010-11)

2016-17

1.9 Details of the previous year's AQAR submitted to NAAC after the latest Assessment and Accreditation by NAAC ((for example AQAR 2010-11submitted to NAAC on 12-10-2011)

i. AQAR <u>2008-09</u> -- <u>05/08/2014</u> (DD/MM/YYYY) ii. AQAR <u>2009-10</u> -- <u>05/08/2014</u> (DD/MM/YYYY) iii. AQAR <u>2010-11</u> -- <u>02/07/2014</u> (DD/MM/YYYY) iv. AQAR <u>2011-12</u> -- <u>05/07/2014</u> (DD/MM/YYYY) v. AQAR <u>2012-13</u> -- <u>05/07/2014</u> (DD/MM/YYYY) vi. AQAR 2013-14-- <u>14/02/2015</u> (DD/MM/YYYY) vii. AQAR 2014-15 --<u>16/02/2015</u> (DD/MM/YYYY) viii AQAR 2015-16---<u>19/09/2016</u> (DD/MM/YYYY)

#### 1.10 Institutional Status

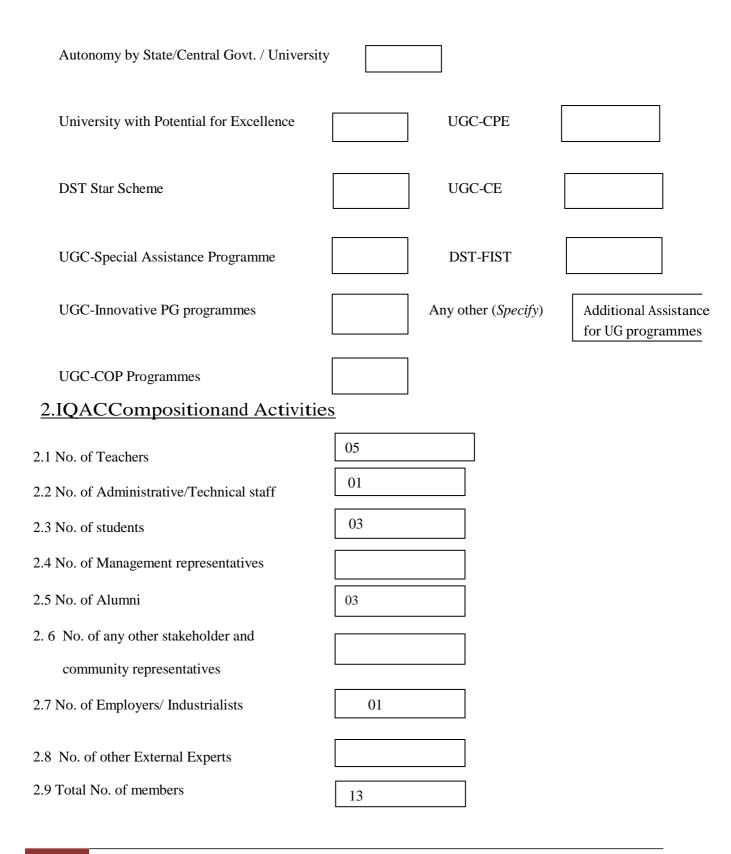
1

University	State $$ Central $\square$ Deemed $\square$ Private $\square$
Affiliated College	Yes 🗸 No 🗌
Constituent College	Yes No
Autonomous college of UGC	Yes $\square$ No $\checkmark$
Regulatory Agency approved Insti	tution Yes $$ No
(eg. AICTE, BCI, MCI, PCI, NCI)	
Type of Institution Co-education	on $$ Men $$ Women $$
Urban	$\square Rural \bigvee Tribal \square$
Financial Status Grant-in-a	aid UGC 2(f) $$ UGC 12B $$
Grant-in-aic	t + Self Financing Totally Self-financing
.11 Type of Faculty/Programme	
Arts $$ Science	$\sqrt{\text{Commerce}}  \sqrt{\text{Law}}  \text{PEI (Phys Edu)}  \square$
TEI (Edu) Engineering	g Health Science Management
Others (Specify)	KAKATIYA UNIVERSITY, WARANGAL

1.12 Name of the Affiliating University (for the Colleges)

KAKATIYA UNIVERSITY,WARANGAL.

## 1.13 Special status conferred by Central/ State Government-- UGC/CSIR/DST/DBT/ICMR etc



2.10 No. of IQAC meetings held	03		
2.11 No. of meetings with various sta Non-Teaching Staff Student		03 Fac Oth	
2.12 Has IQAC received any funding		year? Yes	/ No
If yes, mention the amount	1,85,000		
2.13 Seminars and Conferences (only	quality related)	I	
(i) No. of Seminars/Conferences	s/ Workshops/Sympos	ia organized by t	he IQAC
Total Nos. Internation	onal National	State	Institution Level 02
(ii) Themes Teaching qual	ity improvement talks		
2.14 Significant Activities and contril	butions made by IQAC	2	
Initiated steps for quality improvement in A	cademic matters as per U G C g	uidelines	

2.15 Plan of Action by IQAC/Outcome

The plan of action chalked out by the IQAC in the beginning of the year towards quality enhancement and the outcome achieved by the end of the year \*

Plan of Action	Achievements
Strive for 'A' Grade	Achieved 'B' Grade for the college with 2.44 CGPA

\* Attach the Academic Calendar of the year as Annexure.

2.15 Whether the AQAR was placed in statutory body	Yes 🗸 No 🗌
Management Syndicate	Any other body
Provide the details of the action taken	

# Part - B

# Criterion – I

## 1.CurricularAspects

Level of the Programme	Number of existing Programmes	Number of programmes added during the year	Number of self-financing programmes	Number of value added / Career Oriented programmes
Ph.D.				
PG				
UG	07		03	
PG Diploma				
Advanced Diploma				
Diploma				
Certificate				
Others				
Total				
Interdisciplinary				02
Innovative				01

## 1.1 Details about Academic Programmes

1.2 (i) Flexibility of the Curriculum: CBCS/Core/Elective option / Open options(ii) Pattern of programmes: Elective option

Pattern	Number of programmes
Semester	07
Trimester	
Annual	07

 1.3 Feedback from stakeholders\*
 Alumni
 Parents
 Employers
 Students
 √

 (On all aspects)
 Mode of feedback
 :
 Online
 Manual
 √
 Co-operating schools (for PEI)

\*Please provide an analysis of the feedback in the Annexure

1.4 Whether there is any revision/update of regulation or syllabi, if yes, mention their salient aspects.

Kakatiya University introduced Semester System & CBCS

1.5 Any new Department/Centre introduced during the year. If yes, give details.

# Criterion – II

## 2. Teaching, Learning and Evaluation

2.1 Total No. of	Total	Asst. Professors	Associate Professors	Professors	Others
permanent faculty	17	10			10

08

2.2 No. of permanent faculty with Ph.D.

2.3 No. of Faculty Positions	Asst.		Associate		Professors		Others		Total	
Recruited (R) and Vacant (V)	Professors		Professors							
during the year	R	V	R	V	R	V	R	V	R	V
		12								
2.4 No. of Guest and Visiting faculty and Temporary faculty 02 00 00										

2.5 Faculty participation in conferences and symposia:

No. of Faculty	International level	National level	State level
Attended	01	08	03
Presented papers	01	12	06
Resource Persons			

2.6 Innovative processes adopted by the institution in Teaching and Learning:

ICT- Usage, Infibnet resources, Student centered Teaching

2.7 Total No. of actual teaching days during this academic year

180

2.8 Examination/ Evaluation Reforms initiated by the Institution (for example: Open Book Examination, Bar Coding, Double Valuation, Photocopy, Online Multiple Choice Questions)

K.U Initiates reforms

2.9 No. of faculty members involved in curriculum 01 restructuring/revision/syllabus development as member of Board of Study/Faculty/Curriculum Development workshop

2.10 Average percentage of attendance of students

70		
70		

2.11 Course/Programme wise

distribution of pass percentage :

Title of the Programme	Total no. of students	Division					
1.08.0000	appeared	Distinction %	I %	II %	III %	Pass %	
B.A	10/38		03	06	01	26%	
B.Sc	12/42	05	04	02	01	28%	
B.Com	12/16	01	11	-	-	75%	

2.12 How does IQAC Contribute/Monitor/Evaluate the Teaching & Learning processes :

2.13 Initiatives undertaken towards faculty development

Faculty / Staff Development Programmes	Number of faculty benefitted
Refresher courses	02
UGC – Faculty Improvement Programme	01
HRD programmes	02
Orientation programmes	01
Faculty exchange programme	03
Staff training conducted by the university	01
Staff training conducted by other institutions	
Summer / Winter schools, Workshops, etc.	
Others	01

## 2.14 Details of Administrative and Technical staff

Category	Number of Permanent Employees	Number of Vacant Positions	Number of permanent positions filled during the Year	Number of positions filled temporarily
Administrative Staff	05			
Technical Staff				

# Criterion - III

## 3. Research, Consultancy and Extension

## 3.1 Initiatives of the IQAC in Sensitizing/Promoting Research Climate in the institution

- Research Communittee formed with Senior faculty members. Research Cell with internet arranged. Faculty Forum talks are arranged
- $\frac{1}{2}$ .

#### 3.2 Details regarding major projects

	Completed	Ongoing	Sanctioned	Submitted
Number	01		01	
Outlay in Rs. Lakhs				

#### 3.3 Details regarding minor projects

	Completed	Ongoing	Sanctioned	Submitted
Number	03		03	
Outlay in Rs. Lakhs	9.2 lakhs		9 lakhs	

#### 3.4 Details on research publications

	International	National	Others
Peer Review Journals	06	06	2
Non-Peer Review Journals			
e-Journals			
Conference proceedings			

3.5 Details on Impact factor of publications:

Range Average

h-index

Nos. in SCOPUS

3.6 Research funds sanctioned and received from various funding agencies, industry and other organisations

Nature of the Project	Duration Year	Name of the	Total grant sanctioned	Received
Major projects	2012-14	UG	4.65	Yes
Minor Projects	2014-17	UG	9.2 lakhs	Yes
Interdisciplinary Projects				
Industry sponsored				
Projects sponsored by the University/ College				
Students research projects (other than compulsory by the University)				
Any other(Specify)				
Total				

0

3.7 No. of books published i) With ISBN No.

Chapters in Edited Books

02

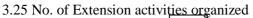
	ii) Wi	ithout ]	SBN N	o. 02							
3.8 No. of University Departments receiving funds from											
UGC-SAP				CAS DS		DST-FIS	Т		]		
	DPE					D	BT Scher	ne/funds			
<ul> <li>3.9 For colleges Autonomy INSPIRE</li> <li>3.10 Revenue generated through consultance</li> </ul>			ıncy	CPE CE			DBT Star Scheme Any Other (specify)			tional stance f	
3.11 No. of conferences Level Number				International N		ational	State	Universit	ty Co	ollege	
organized by the Institution		Spons agenc	oring								
3.12 No. of faculty served	as expe	rts, cha	irpersor	ns or resourc	e pers	ons	02				
3.13 No. of collaborations		Ir	ternatio	onal	Natio	nal		Any other		7	
3.14 No. of linkages create	ed during	g this y	vear	01							
3.15 Total budget for resea	arch for	curren	t year in	lakhs :							
From Funding agency			From	Managemen	t of U	niversit	y/College				
Total	Total										
3.16 No. of patents received this year Type of Patent Number											

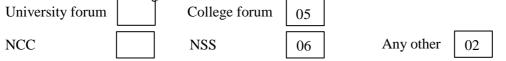
1 Jpc of 1 atom		rtanioer
National	Applied	
Inational	Granted	
International	Applied	
International	Granted	
Commencialized	Applied	
Commercialised	Granted	

3.17 No. of research awards/ recognitions received by faculty and research fell

Of the institute in the year

	Total	International	National	State	University	Dist	College		
3.18 No. of faculty from the Institution									
and students registered under them									
3.20 N		esearch scholar: JRF	s receiving SRF	the Fell	lowships (Ne Project Fe	-		kisting ones) Any other	
3.21 N	No. of st	udents Participa	ated in NSS	events	:				
					Universit	y level	08	State level	02
					National	level	05	International level	
3.22 N	No. of st	tudents participation	ated in NC	C event	s:				
					Universi	ty leve	1	State level	
					National	level		International level	
3.23 N	No. of A	wards won in N	NSS:		<b>T</b> T • •	1 1		0	
					Universit	-	02	State level	
					National	level	02	International level	
3.24 N	No. of A	wards won in 1	NCC:						
					Universit	y level		State level	
					National	level		International level	





3.26 Major Activities during the year in the sphere of extension activities and Institutional Social Responsibility

- NSS camps organized(Special & routine)
- Blood donation camps organized
- Health check up camps organized
- Swatch Bharath activies
- Anti- aids rallies
- Mid-day meals programme

## Criterion – IV

## 4. Infrastructure and Learning Resources

4.1 Details of increase in infrastructure facilities:

Facilities	Existing	Newly created	Source of Fund	Total
Campus area	7.5 acre			7.5 acre
Class rooms	12			13
Laboratories	11			12
Seminar Halls	01			01
No. of important equipments purchased				
$(\geq 1-0 \text{ lakh})$ during the current year.				
Value of the equipment purchased during				
the year (Rs. in Lakhs)				
Others				

4.2 Computerization of administration and library

Digital Library arranged , Infibnet available.

## 4.3 Library services:

	Existing		Newl	y added	Total	
	No.	Value	No.	Value	No.	Value
Text Books	7954	570687	130	400000	9254	970687
Reference Books	5000	400000	697	300000	5697	700000
e-Books						
Journals	13	16320	13	13325	26	29645
e-Journals	03	2000	01	600	04	2600
Digital Database						
CD & Video						
Others (specify)						

4.4 Technology up gradation (overall)

	Total Computers	Computer Labs	Internet	Browsing Centres	Computer Centres	Office	Depart- ments	Others
Existing	110	02	4	4		1	12	2
Added	14	00						
Total	124	02	04	4		1	12	2

4.5 Computer, Internet access, training to teachers and students and any other programme for technology upgradation (Networking, e-Governance etc.)

Conducted for faculty and students

## 4.6 Amount spent on maintenance in lakhs :

i) ICT	1125879/-
ii) Campus Infrastructure and facilities	381730/-
iii) Equipments	90034/-
iv) Others	44346/-

Total :

1641989/-

# Criterion – V 5. Student Support and Progression

5.1 Contribution of IQAC in enhancing awareness about Student Support Services

P G entrance coaching, Carrier Guidence programes

## 5.2 Efforts made by the institution for tracking the progression

- 1. Data pooled from different sources.
- 2. Alumni Association meeting organized.
- 5.3 (a) Total Number of students UG PG Ph. D. Others 564 ------(b) No. of students outside the state --(c) No. of international students No % No %

Women

	Last Year							Th	is Year		
General	SC	ST	OBC	Physically Challenged	Total	General	SC	ST	OBC	Physicall Challenged	Total
15	137	196	220	01	569	11	131	204	218		564

255

45

Demand ratio Dropout 06%

5.4 Details of student support mechanism for coaching for competitive examinations (If any)

Career and guidance cell conducts meets and provides materials for competitive exams and higher courses

No. of students beneficiaries

Men

309

54

65

**15** GOVERNMENT DEGREE COLLEGE MAHABUBABAD – AQAR 2016-17

#### 5.5 No. of students qualified in these examinations

NET	 SET/SLET	GATE	CAT	
IAS/IPS etc	State PSC	UPSC	Others	35

## 5.6 Details of student counselling and career guidance

Counselling is conducted.								
Awareness is provided on latest issues.								
No. of students benefitted	48							

5.7 Details of campus placement

	Off Campus		
Number of Organizations Visited	Number of Students Participated	Number of Students Placed	Number of Students Placed
			06

5.8 Details of gender sensitization programmes

Women empowerment cell conducts meets and special talks on gender issues and girl students are sensitized on burning problems

#### 5.9 Students Activities

5.9.1 No. of students participated in Sports, Games and other events

State/ University leve	el 07	National level	01	International level	
No. of students partie	cipated in cult	tural events			
State/ University leve	el 20	National level	l 02	International lev	vel

5.9.2 No. of medals /awards won by students in Sports, Games and other events

Sports : State/ University level	02	National level		International level	
Cultural: State/ University level	02	National level	01	International level	

#### 5.10 Scholarships and Financial Support

	Number of students	Amount
Financial support from institution		
Financial support from government	119	488954/-
Financial support from other sources		
Number of students who received International/ National recognitions		

### 5.11 Student organised / initiatives

Fairs	: State/ University level 01	1	National level		International level				
Exhibition	n: State/ University level		National level		International level				
5.12 No	o. of social initiatives underta	aken by t	he students	02					
5.13 Majo	5.13 Major grievances of students (if any) redressed: <u>03</u>								

## Criterion-VI

## 6. Governance, Leadershipand Management

6.1 State the Vision and Mission of the institution

To strive for excellence with the resources available and extend quality higher education to students of rural areas of this region and make them self reliant in the process of nation building.

## 6.2 Does the Institution has a management Information System

Yes at initial stage

- 6.3 Quality improvement strategies adopted by the institution for each of the following:
  - 6.3.1 Curriculum Development

Faculty under takes reference work in the library and prepares synopsis / notes / question bank etc.

6.3.2 Teaching and Learning

Interactive, critical thinking role play methods are adopted for better outcomes in the class room.

6.3.3 Examination and Evaluation

Internal examinations are evaluated by faculty

External examinations are evaluated by K.U

6.3.4 Research and Development

Five faculty members are pursuing their Ph.D. Others are motivated for Major / Minor research projects of UGC  $\,$ 

6.3.5 Library, ICT and physical infrastructure / instrumentation

Infrastructure is sufficient

Faculty is focusing on ICT improvement

6.3.6 Human Resource Management

All the faculty members are given ample workload for Institutional growth

6.3.7 Faculty and Staff recruitment

Recruitment is done by Government of Telangana Under the aegis of Commissionerate of Collegiate Education.

6.3.8 Industry Interaction / Collaboration

Departments of Botany, Zoology and Commerce extend basic awareness to the farmers of near by villages in informal way.

#### 6.3.9 Admission of Students

Government mode – D	OOST ( online )		

6.4 Welfare schemes for

Teaching	Available
Non teaching	Available
Students	Available

6.5 Total corpus fund generated

40,000/-	

6.6 Whether annual financial audit has been done Yes --

6.7 Whether Academic and Administrative Audit (AAA) has been done?

Audit Type	External		Internal	
	Yes/No	Agency	Yes/No	Authority
Academic	Yes	CCE	Yes	IQAC
Administrative	Yes	CCE	Yes	IQAC

6.8 Does the University/ Autonomous College declares results within 30 days?

For UG Programmes

/ No

No

For PG	Programmes
--------	------------

No

6.9 What efforts are made by the University/ Autonomous College for Examination Reforms?

K.U conducts meets with Principals of Affiliated colleges and initiates reforms.

6.10 What efforts are made by the University to promote autonomy in the affiliated/constituent colleges?

Sends expert teems for evaluation of the institutional proposals upon submission of DPRs

Yes

Yes

Reminds the proposals to UGC.

6.11 Activities and support from the Alumni Association

Steps are initiated for Alumni Association

6.12 Activities and support from the Parent – Teacher Association

Few parents turn out for interaction with principal

6.13 Development programmes for support staff

Awareness sessions are conducted for better performance

6.14 Initiatives taken by the institution to make the campus eco-friendly

Haritha Haram Swatcha Bharath Botanical Garden maintained Vermi- compost plant, Soaking pit

## Criterion – VII

## 7. Innovationsand BestPractices

7.1 Innovations introduced during this academic year which have created a positive impact on the functioning of the institution. Give details.

To improve critical thinking process in students

To enhance communication skills in students To ignite intuitions in the learners

7.2 Provide the Action Taken Report (ATR) based on the plan of action decided upon at the beginning of the year

Curricular co-curricular and extra curricular activities are conducted as per almanac and provided better exposure to students

7.3 Give two Best Practices of the institution (please see the format in the NAAC Self-study Manuals)

- 1. Student self attendance marking system is followed
- 2. Daily English interaction is followed & Dialy dialogue practice is done
- 3. Display boards arranged for new ideas / concepts
- 4. More student talk time (STT) methods are followed.

\*Provide the details in annexure (annexure need to be numbered as i, ii,iii)

7.4 Contribution to environmental awareness / protection

Earth day observed, Environmental Day is Celebrated

Meetings arranged to provide awareness on pollution and its consequences

7.5 Whether environmental audit was conducted?

$\checkmark$	No
--------------	----

---

7.6 Any other relevant information the institution wishes to add. (for example SWOT Analysis)

Good infrastructure. Better accessibility. Experienced faculty. Rural students with low IQ.

Poor communication skills in students. Competition from local unaided colleges for admissions

Yes

## 8. Plans of institution for next year

To enhance ICT enabled teaching methods

To strengthen IQAC activities

To achieve good results.

To achieve more P.G seats in different subjects in the out going students

Name Dr. V. Anil Kumar

Name DR.G.Poshaiah

Signature of the Coordinator, IQAC

Signature of the Chairperson, IQAC

\*\*\*