#### GOVERNMENT DEGREE COLLEGE, NARSAMPET, WARANGAL, TELANGANA STATE

# The Annual Quality Assurance Report (AQAR) of the IQAC

### Part – A

# I. Details of the Institution Government Degree College, Narsampet 1.1 Name of the Institution 1.2 Address Line 1 Vallabhnagar, Waddera Colony Address Line 2 Town City/Town Telangana State 506132 Pin Code wgl.jkc.nspt@gmail.com Institution e-mail address 0871820173 Contact Nos. Dr. B. CHANDRAMOULI Name of the Head of the Institution: Tel. No. with STD Code: 0871820173

Mobile:

9849551559

Name of the IQAC Co-ordinator:	Dr.E.Satyanarayana
Mobile:	9866176292
IQAC e-mail address:	wgl.jkc.nspt@gmail.com
1.3 NAAC Track ID (For ex. MHCO	OGN 18879) APCOGN13559
1.4 NAAC Executive Committee No.	EC/45/AQA/49

٦

(For Example EC/32/A&A/143 dated 3-5-2004. This EC no. is available in the right corner- bottom of your institution's Accreditation Certificate)

1.5 Website address:

www.gdcnarsampet.com

Web-link of the AQAR:

www.gdcnarsampet.com

For ex. http://www.ladykeanecollege.edu.in/AQAR2012-13.doc

1.6 Accreditation Details

Sl. No.	No. Cycle Gr		CGPA	Year of	Validity
SI. INO.	Cycle	Grade	COFA	Accreditation	Period
1	1 <sup>st</sup> Cycle	С	1.79	2008	05
2	2 <sup>nd</sup> Cycle	С	1.85	2015	05
3	3 <sup>rd</sup> Cycle				
4	4 <sup>th</sup> Cycle				

1.7 Date of Establishment of IQAC :

DD/MM/YYYY

10.07.2009

**1.8 AQAR for the year** (for example 2010-11)

2017-18

1.9 Details of the previous year's AQAR submitted to NAAC after the latest Assessment and Accreditation by NAAC ((for example AQAR 2010-11submitted to NAAC on 12-10-2011)

i. AQAR (DD/MM/Y	YYYY)4
ii. AQAR2909_2018	(DD/MM/YYYY)
Constituent College Yes No V	
Autonomous college of UGC Yes No V	
Regulatory Agency approved Institution Yes No V	
(eg. AICTE, BCI, MCI, PCI, NCI)	
Type of Institution Co-education V Men Women	
Urban Rural V Fribal	
Financial Status Grant-in-aid UGC 2(f) ✓ UGC 12B	V
Grant-in-aid + Self Financing Totally Self-fina	incing
1.11 Type of Faculty/Programme	
Arts $\checkmark$ Science $\checkmark$ Commerce $\checkmark$ Law $\square$ PEI	(Phys Edu)
TEI (Edu) Engineering Health Science Manag	gement
Others (Specify)	
1.12 Name of the Affiliating University (for the Colleges)	ity

1.13 Special status conferred by Central/ State Government-- UGC/CSIR/DST/DBT/ICMR etc

Autonomy by State/Central Govt. / University

No

University with Potential for Excellence	UGC-CPE
DST Star Scheme	UGC-CE
UGC-Special Assistance Programme	DST-FIST
UGC-Innovative PG programmes	Any other ( <i>Specify</i> )
UGC-COP Programmes	
2. IQAC Composition and Activit	<u>cies</u>
2.1 No. of Teachers	05
2.2 No. of Administrative/Technical staff	01
2.3 No. of students	01
2.4 No. of Management representatives	
2.4 Ivo. of Wahagement representatives	0
2.5 No. of Alumni	01
2. 6 No. of any other stakeholder and	
Community representatives	01
2.7 No. of Employers/ Industrialists	0
2.8 No. of other External Experts	0
2.9 Total No. of members	09
2.10 No. of IQAC meetings held	
2.11 No. of meetings with various stakeholders:	No. 04 Faculty 05
Non-Teaching Staff Students	Alumni Others

٧

2.12 Has IQAC received any funding from UGC during the year? Yes No

If yes, mention the amount

2.13 Seminars and Conferences (only quality related)

(i) No. of Seminars/Conferences/ Workshops/Symposia organized by the IQAC

Total Nos.	0 International	National	State	Institution	Level
(ii) Themes					
Significant Acti	vities and contribution	ns made by IQAC			

2.15 Plan of Action by IQAC/Outcome

2.14

The plan of action chalked out by the IQAC in the beginning of the year towards quality Enhancement and the outcome achieved by the end of the year \*

Plan of Action	Achievements
Improve the quality of teaching	The Faculty were trained in ICT method of teaching in all subjects

\* Attach the Academic Calendar of the year as Annexure.

2.15 Whether the AQAR was placed in statutory body	Yes No V
Management Syndicate Provide the details of the action taken	Any other body

### Criterion – I

# I. Curricular Aspects

Level of the Programme	Number of existing Programmes	Number of programmes added during the year	Number of self-financing programmes	Number of value added / Career Oriented programmes
PhD				
PG	02	00	00	Nil
UG	10	00	00	Nil
PG Diploma				
Advanced Diploma				
Diploma				
Certificate				
Others				
Total	12	00	00	Nil
Interdisciplinary				
Innovative				

#### 1.1 Details about Academic Programmes

1.2 (i) Flexibility of the Curriculum: CBCS/Core/Elective option / Open options(ii) Pattern of programmes:

Pattern	Number of programmes
Semester	Semester
Trimester	
Annual	

 1.3 Feedback from stakeholders\*
 Alumni
 V
 Parents
 Employers
 Students
 V

 (On all aspects)
 Mode of feedback :
 Online
 Manual
 V
 Co-operating schools (for PEI)

\*Please provide an analysis of the feedback in the Annexure

1.4 Whether there is any revision/update of regulation or syllabi, if yes, mention their salient aspects.

Nil

1.5 Any new Department/Centre introduced during the year. If yes, give details.

Nil

## Criterion – II

### 2. Teaching, Learning and Evaluation

2.1 Total No. of	Total	Asst. Professors	Associate Professors	Professors	Others
permanent faculty	17	17			

5

2.2 No. of permanent faculty with Ph.D.

2.3 No. of Faculty Positions Recruited (R) and Vacant (V) during the year

Asst.		Associa	ite	Profes	sors	Others		Total	
Profes	sors	Professe	ors						
R	V	R	V	R	V	R	V	R	V
-	-	-	-	-	-	_	-	_	-

2.4 No. of Guest and Visiting faculty and Temporary faculty

2.5 Faculty participation in conferences and symposia:

No. of Faculty	International level	National level	State level
Attended		02	0
Presented papers			
Resource Persons			

2.6 Innovative processes adopted by the institution in Teaching and Learning:

Use of ICT/ LCD

2.7 Total No. of actual teaching days during this academic year

170

2.8 Examination/ Evaluation Reforms initiated by the Institution (for example: Open Book Examination, Bar Coding, Double Valuation, Photocopy, Online Multiple Choice Questions)

2.9 No. of faculty members involved in curriculum Restructuring/revision/syllabus development as member of Board of Study/Faculty/Curriculum Development workshop

2.10 Average percentage of attendance of students

70

#### 2.11 Course/Programme wise

Distribution of pass percentage:

Title of the Programme	Total no. of students		Division					
appeared		Distinction %	I %	II %	III %	Pass %		
BA	55		15	10	6	56.36		
BCOM	23		7	3	2	52.17		
BSC	40		14	6	2	55		

2.12 How does IQAC Contribute/Monitor/Evaluate the Teaching & Learning processes:

IQAC arranges the meetings with faculty and explores innovative idea of teaching for betterment of students.

#### 2.13 Initiatives undertaken towards faculty development

Faculty / Staff Development Programmes	Number of faculty benefitted
Refresher courses	
UGC – Faculty Improvement Programme	01
HRD programmes	
Orientation programmes	
Faculty exchange programme	
Staff training conducted by the university	01
Staff training conducted by other institutions	02
Summer / Winter schools, Workshops, etc.	
Others	

2.14 Details of Administrative and Technical staff

Category	Number of Permanent Employees	Number of Vacant Positions	Number of permanent positions filled during the Year	Number of positions filled temporarily
Administrative Staff	02	02		01
Technical Staff				

# Criterion – III

### 3. Research, Consultancy and Extension

3.1 Initiatives of the IQAC in Sensitizing/Promoting Research Climate in the institution

IQAC motivates the faculty to go for Major / Minor research projects of UGC

#### 3.2 Details regarding major projects

	Completed	Ongoing	Sanctioned	Submitted
Number	Nil	Nil	Nil	Nil
Outlay in Rs. Lakhs				

3.3 Details regarding minor projects

	Completed	Ongoing	Sanctioned	Submitted
Number	Nil	02	02	02
Outlay in Rs. Lakhs				

3.4 Details on research publications

	International	National	Others
Peer Review Journals	Nil	Nil	Nil
Non-Peer Review Journals	Nil	Nil	Nil
e-Journals	Nil	Nil	Nil
Conference proceedings	Nil	Nil	Nil

3.5 Details on Impact factor of publications:

Average

Range

h-index

Nos. in SCOPUS

3.6 Research funds sanctioned and received from various funding agencies, industry and other organisations

Nature of the Project	Duration Year	Name of the funding Agency	Total grant sanctioned	Received
Major projects				
Minor Projects	2 Years	UGC	473000	
Interdisciplinary Projects				
Industry sponsored				
Projects sponsored by the University/ College				
Students research projects (other than compulsory by the University)				
Any other(Specify)				

Total					4730	000		
3.7 No. of books published i) With ISBN No.     2     Chapters in Edited Books     1								
ii) Without ISBN No. 2 3.8 No. of University Departments receiving funds from								
	UGC-	SAP _	-	CAS		ST-FIST 3T Schem	e/funds	
3.9 For colleges       Autonomy        CPE        DBT Star Scheme          INSPIRE       CE        Any Other (specify)								
3.10 Revenue generated three	ough c	onsulta	ncy	Nil				
3.11 No. of conferences		Leve	1	International	National	State	University	College
organized by the Institut	tion	Numb Sponse agenci	oring		01 UGC SERO			
3.12 No. of faculty served as experts, chairpersons or resource persons 01								
3.13 No. of collaborations International Nil National Nil Any other Nil								
3.14 No. of linkages created during this year Nil								
3.15 Total budget for resear	ch for	current	year in	lakhs :				
From funding agency	Nil		From M	Aanagement of	University	/College		

Total
-------

Type of Patent		Number
National	Applied	
National	Granted	
International	Applied	
International	Granted	
Commonoializad	Applied	
Commerciansed	Granted	
	Type of Patent National International Commercialised	NationalAppliedNationalGrantedInternationalAppliedGrantedGrantedCommercialisedApplied

3.17 No. of research awards/ recognitions received by faculty and research fellows Of the institute in the year

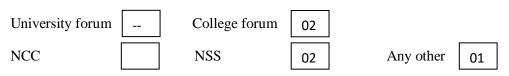
	Total	International	National	State	University	Dist	College	7	
	nil								
wh	io are Pl	culty from the I n. D. Guides as registered und		[	Nil				
3.19 N	lo. of Ph	D. awarded by	faculty fro	m the I	nstitution	[	Nil		
3.20 N	lo. of Re	esearch scholars	receiving	the Fell	owships (Nev	wly en	rolled + e	xisting ones)	
	]	IRF	SRF		Project Fel	llows		Any other	
3.21 N	lo. of stu	idents Participa	ted in NSS	events:	:				
					Universit	y level	60	State level	10
					National	level		International level	
3.22 N	lo. of st	udents participa	ated in NCC	C events	5:				
					Universit	ty leve	1	State level	
					National	level		International level	

3.23 No. of Awards won in NSS:

3.24 No. of Awards won in NCC:

University level	State level	
National level	International level	
University level	State level	
National level	International level	

3.25 No. of Extension activities organized



3.26 Major Activities during the year in the sphere of extension activities and Institutional Social Responsibility

- Conducted AIDS Awareness camp in a village
- Conducted Swach Bharath clean programme on campus
- Conducted special camp on hygiene in slum areas
- NSS volunteers spread awareness on superstitions and other social evils

### Criterion – IV 4. Infrastructure and Learning Resources

4.1 Details of increase in infrastructure facilities:

Facilities	Existing	Newly created	Source of Fund	Total
Campus area	18acres			18acres
Class rooms	12			12
Laboratories	06			06
Seminar Halls	01			01
No. of important equipments purchased				
$(\geq 1-0 \text{ lakh})$ during the current year.				
Value of the equipment purchased				
during the year (Rs. in Lakhs)				
Others				

4.2 Computerization of administration and library

The college makes maximum use of the computers. The library is computerized.

#### 4.3 Library services:

	Exi	Existing		y added	Total	
	No.	Value	No.	Value	No.	Value
Text Books	12550	1912500/-			12550	1912500/-
Reference Books	5255	441360/-			5255	441360/-
e-Books						
Journals	16	3600/-			16	3600/-
e-Journals						
Digital Database						
CD & Video						
Others (specify)						

#### 4.4 Technology up gradation (overall)


	Total Computers	Computer Labs	Internet	Browsing Centres	Computer Centres	Office	Depart- ments	Others
Existing	30	01	1					
Added	40	01 ELL	2					
Total	70	01	3					

4.5 Computer, Internet access, training to teachers and students and any other programme for technology Upgradation (Networking, e-Governance etc.)



- 4.6 Amount spent on maintenance in lakhs :
  - i) ICT
  - ii) Campus Infrastructure and facilities
  - iii) Equipments
  - iv) Others

Total :



# Criterion – V 5. Student Support and Progression

5.1 Contribution of IQAC in enhancing awareness about Student Support Services

IQAC with the support of other committees organizes the meets to spread awareness about the optimum utilisation of the resources on the campus

5.2 Efforts made by the institution for tracking the progression

1. Examinations, curricular competitions and feedback are conducted regularly.

5.3 (a) Total Number of students	UG	PG	Ph. D.	Others
(b) No. of students outside the state	2			
(c) No. of international students				
No %		No	D %	

Women

	Last Year				This Year						
Gener al	SC	ST	OBC	Physically Challenged	Total	General	SC	ST	OBC	Physically Challenged	Total
54	116	215	197	NIL	582	35	96	175	138	NIL	444

Demand ratio Dropout %

5.4 Details of student support mechanism for coaching for competitive examinations (If any)

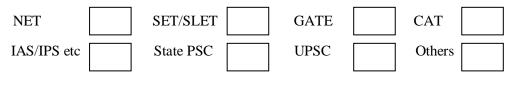
Career and guidance cell conducts meets and provides materials for competitive exams and higher courses

No. of students beneficiaries

Men

30

#### 5.5 No. of students qualified in these examinations



5.6 Details of student counselling and career guidance

Counselling is conducted.	
Awareness is provided on late	est issues.
No. of students benefitted	41

#### 5.7 Details of campus placement

	On campus				
Number of Organizations Visited	Number of Students Participated	Number of Students Placed	Number of Students Placed		
-					

#### 5.8 Details of gender sensitization programme

Women empowerment cell conducts awareness programmes by
inviting eminent women officers and special talks on gender issues
and girl students are sensitized on burning problems

#### 5.9 Students Activities

5.9.1 No. of students participated in Sports, Games and other events

State/ University level	15	National level	 International level	
No. of students participa	ted in cul	ltural events		
State/ University level	05	National level	International level	

#### 5.9.2 No. of medals /awards won by students in Sports, Games and other events

Sports : State/ University level	National level	International level	
Cultural: State/ University level	National level	International level	

#### 5.10 Scholarships and Financial Support

	Number of students	Amount
Financial support from institution		
Financial support from government	170	984255
Financial support from other sources		
Number of students who received International/ National recognitions		

#### 5.11 Student organised / initiatives

Fairs	: State/ University level		National level		International level	
Exhibitio	on: State/ University level		National level		International level	
5.12 N	o. of social initiatives unde	rtaken by	the students	01		

5.13 Major grievances of students (if any) redressed:

RTC passes are made to be issued at college on the demand of the students.

# Criterion – VI

### 6. Governance, Leadership and Management

6.1 State the Vision and Mission of the institution

To strive for excellence with the resources available and extend quality higher education to students of rural areas of this region and make them self reliant.

#### 6.2 Does the Institution has a management Information System

No

- 6.3 Quality improvement strategies adopted by the institution for each of the following:
  - 6.3.1 Curriculum Development

University prepares curriculum. But faculty tries to add to it by preparing material etc.

6.3.2 Teaching and Learning

Interactive, critical thinking role play methods are adopted for better outcomes in the class room.

6.3.3 Examination and Evaluation

Internal examinations are evaluated by faculty

External examinations are evaluated by K.U

6.3.4 Research and Development

Faculty are motivated to go for Major / Minor research projects of UGC

6.3.5 Library, ICT and physical infrastructure / instrumentation

The college makes efforts to get sufficient Infrastructure

Faculty is made to use latest gadgets in the teaching

6.3.6 Human Resource Management

All the faculty members are given ample workload for Institutional growth

6.3.7 Faculty and Staff recruitment

Recruitment is done by Government

6.3.8 Industry Interaction / Collaboration

------

#### 6.3.9 Admission of Students

Kakatiya University announces the admission schedule in May every year.

6.4 Welfare schemes for

Teaching	Available
Non teaching	Available
Students	Available

Yes

6.5 Total corpus fund generated

6.6 Whether annual financial audit has been done



6.7 Whether Academic and Administrative Audit (AAA) has been done?

Audit Type	External		Internal	
	Yes/No	Agency	Yes/No	Authority
Academic			Yes	IQAC
Administrative			Yes	IQAC

Yes

6.8 Does the University/ Autonomous College declare results within 30 days?

For UG Programmes

v No

6.9 What efforts are made by the University/ Autonomous College for Examination Reforms?

The university conducts meetings with the colleges.

6.10 What efforts are made by the University to promote autonomy in the affiliated/constituent colleges?

6.11 Activities and support from the Alumni Association

The former students are asked to form alumni association to help the college to the standards.

6.12 Activities and support from the Parent – Teacher Association

Parents rarely attend the meetings at college for they are preoccupied with their field work.

6.13 Development programmes for support staff

Awareness sessions are conducted for better performance

6.14 Initiatives taken by the institution to make the campus eco-friendly

Clean green activities with students volunteers are done on regular basis.

## Criterion – VII

### 7. Innovations and Best Practices

7.1 Innovations introduced during this academic year which have created a positive impact on the functioning of the institution. Give details.

The students switch off the lights and fans while leaving the college. The students were involved in Telangana ku Haritha Haram

(Plantation Programme).

7.2 Provide the Action Taken Report (ATR) based on the plan of action decided upon at the beginning of the year

The class rooms fixed with LCD projectors and computers

7.3 Give two Best Practices of the institution (please see the format in the NAAC Self-study Manuals)

- Mentoring system

-peer groups are formed to help develop study skills.

#### \*Provide the details in annexure (annexure need to be numbered as i, ii,iii)

7.4 Contribution to environmental awareness / protection

Fresh Saplings are planted and the students are made to water them Meetings arranged to provide awareness on pollution and its consequences

7.5 Whether environmental audit was conducted?

No	
----	--

7.6 Any other relevant information the institution wishes to add. (for example SWOT Analysis)

Yes

#### 8. Plans of institution for next year

To increase the enrolment of the students

To introduce more new courses

To organize seminars, workshops, etc.

To train students in new skill programmes

Name:

Dr.E.Satyanarayana

Name:

Dr.B.Chandramouli

Signature of the Coordinator, IQAC

Signature of the Chairperson, IQAC

\*\*\*