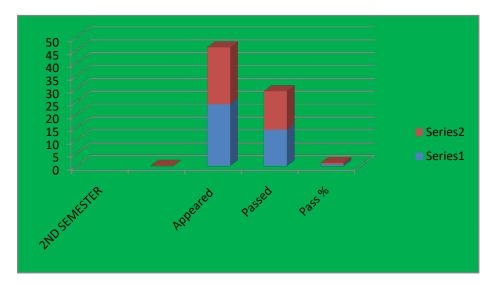
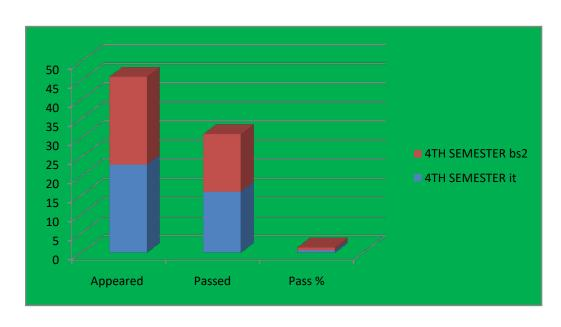
# **Commerce department Result Analysis for 2021-2022**

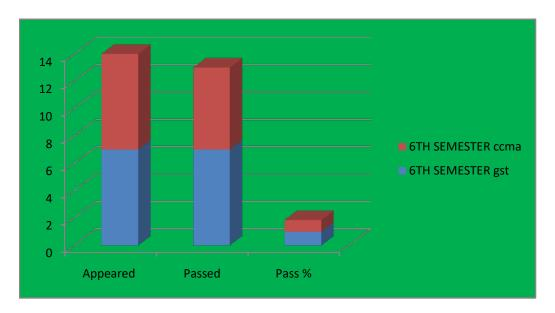
| 2ND SEMESTER |        |     |  |  |
|--------------|--------|-----|--|--|
| blaw fa2     |        |     |  |  |
| Appeared     | 22     |     |  |  |
| Passed       | 15     |     |  |  |
| Pass %       | 58.30% | 68% |  |  |



| 4        |        |     |    |
|----------|--------|-----|----|
|          | pgi    |     |    |
| Appeared | 23     | 23  | 23 |
| Passed   | 16     | 15  | 22 |
| Pass %   | 68.60% | 65% | 95 |



|          | TH SEMESTE |     |     |
|----------|------------|-----|-----|
|          | gst        | rm  |     |
| Appeared | 7          | 7   | 7   |
| Passed   | 7          | 6   | 7   |
| Pass %   | 100.00%    | 85% | 100 |



## **DEPARTMENT OF COMMERCE**

## **RESULT ANALASYS FOR THE ACADEMIC YEAR (2020-21)**

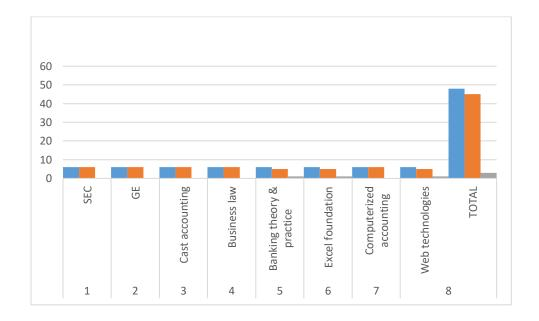
GROUP: B.COM-III YEAR SEMISTER: V

| S.NO | SUBJECT                   | APPEAR | PASS | PASS % |
|------|---------------------------|--------|------|--------|
| 1    | SEC                       | 6      | 6    | 100    |
| 2    | GE                        | 6      | 6    | 100    |
| 3    | Cast accounting           | 6      | 6    | 100    |
| 4    | Business law              | 6      | 6    | 100    |
| 5    | Banking theory & practice | 6      | 5    | 83.33  |
| 6    | Excel foundation          | 6      | 5    | 83.33  |
| 7    | Computerized accounting   | 6      | 6    | 100    |
| 8    | Web technologies          | 6      | 5    | 83.33  |

APPEARED = 48

PASS = 45

PASS % = 93.75



## **DEPARTMENT OF COMMERCE**

## **RESULT ANALASYS FOR THE ACADEMIC YEAR (2020-21)**

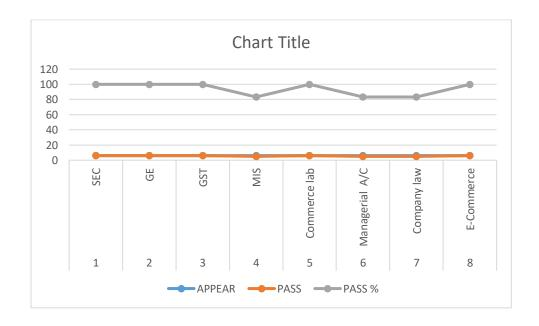
GROUP: B.COM-III YEAR SEMISTER: VI

| S.NO | SUBJECT        | APPEAR | PASS | PASS % |
|------|----------------|--------|------|--------|
| 1    | SEC            | 6      | 6    | 100    |
| 2    | GE             | 6      | 6    | 100    |
| 3    | GST            | 6      | 6    | 100    |
| 4    | MIS            | 6      | 5    | 83.33  |
| 5    | Commerce lab   | 6      | 6    | 100    |
| 6    | Managerial A/C | 6      | 5    | 83.33  |
| 7    | Company law    | 6      | 5    | 83.33  |
| 8    | E-Commerce     | 6      | 6    | 100    |

APPEARED = 48

PASS = 45

PASS % = 93.75



## DEPARTMENT OF COMMERCE

## LECTURE WISE RESULT ANALASYS FOR THE ACADEMIC YEAR (2020-21)

NAME OF THE LECTURE: M. VIDYASAGAR

**SEMISTER: VI** 

| S.NO | SUBJECT        | APPEAR | PASS | PASS % |
|------|----------------|--------|------|--------|
| 1    | GE             | 6      | 6    | 100    |
| 2    | GST            | 6      | 6    | 100    |
| 3    | Managerial A/C | 6      | 5    | 83.33  |

APPEARED = 18

PASS =17



## **DEPARTMENT OF COMMERCE**

## LECTURE WISE RESULT ANALASYS FOR THE ACADEMIC YEAR (2020-21)

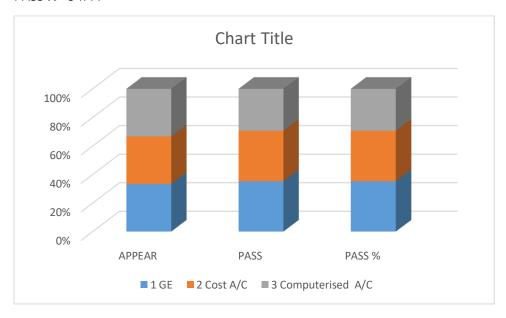
NAME OF THE LECTURE: M. VIDYASAGAR

**SEMISTER: V** 

| S.NO | SUBJECT          | APPEAR | PASS | PASS % |
|------|------------------|--------|------|--------|
| 1    | GE               | 6      | 6    | 100    |
| 2    | Cost A/C         | 6      | 6    | 100    |
| 3    | Computerised A/C | 6      | 5    | 83.33  |

APPEARED = 18

PASS =17



## **DEPARTMENT OF COMMERCE**

## LECTURE WISE RESULT ANALASYS FOR THE ACADEMIC YEAR (2020-21)

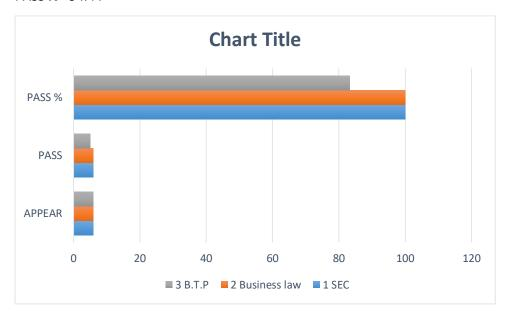
NAME OF THE LECTURE: Dr. Ch. Sathyanarayana

**SEMISTER: V** 

| S.NO | SUBJECT      | APPEAR | PASS | PASS % |
|------|--------------|--------|------|--------|
| 1    | SEC          | 6      | 6    | 100    |
| 2    | Business law | 6      | 6    | 100    |
| 3    | B.T.P        | 6      | 5    | 83.33  |

APPEARED = 18

PASS =17



## **DEPARTMENT OF COMMERCE**

#### LECTURE WISE RESULT ANALASYS FOR THE ACADEMIC YEAR (2020-21)

NAME OF THE LECTURE: Dr. Ch. Sathyanarayana

**SEMISTER: VI** 

| S.NO | SUBJECT      | APPEAR | PASS | PASS % |
|------|--------------|--------|------|--------|
| 1    | SEC          | 6      | 6    | 100    |
| 2    | Commerce lab | 6      | 6    | 100    |
| 3    | Company law  | 6      | 5    | 83.33  |

APPEARED = 18

PASS =17

